

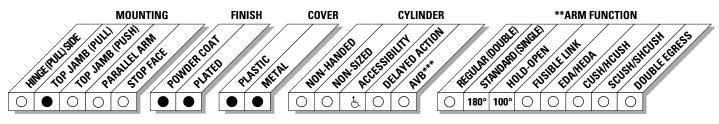
# ■ Standard 4020T Series closer is shipped with standard arm, standard track, track roller, standard plastic cover, and self reaming and tapping screws. See 4020T Series pages 19 & 20 for options.

- Sized cylinders for interior doors to 4′0″.
- Closer mounts top jamb (pull side), specify right or left swinging door.
- Standard or optional custom powder coat finish.
- Optional plated finish on metal cover, arm and fasteners.
- Optional SRI primer for installations in corrosive conditions is available with powder coat only.
- The 4020T Series is UL and cUL listed with a standard track for self-closing doors.
- Tested and certified under ANSI Standard A156.4, grade one.

### **4020T SERIES**

The 4020T is LCN's best performing heavy duty track closer designed specifically for interior doors in institutional and other high traffic applications.

- Cast Iron
- Forged Steel Arm
- Double Heat Treated Steel Pinion
- All Weather Fluid
- UL & cUL Listed
- Peel-n-Stick Templates for Fast and Accurate Installations



AVAILABLENOT AVAILABLE

- & Closer available with less than 5.0 lbs. opening force on 36" door.
- \*\* Maximum opening/hold-open point with standard template.
- \*\*\* Advanced Variable Backcheck.



### **4020T SERIES**

### TOP JAMB (PULL SIDE) MOUNTING

#### **MAXIMUM OPENING**

Templating allows 180° with standard track arm, limited to 100° with optional bumper installed.

Consult factory if door will be held open at 180°.

Hold-open points at 80°, 85°, 90°, 95°, or 100° with hold-open tracks.

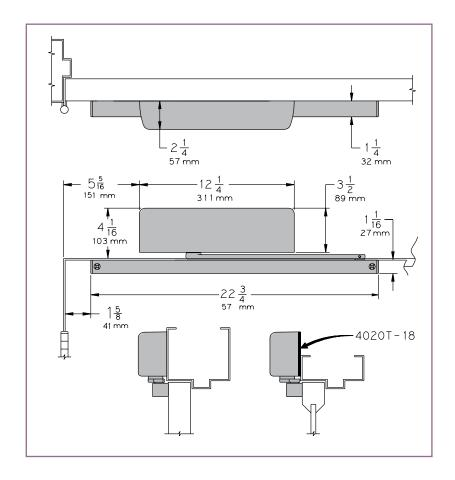
Please note that many track style door closers are capable of allowing 180° of door swing. Be aware that the majority of track style closers are at their weakest closing force in the 180° – 130° range. Consult factory for applications where door must swing 180°.

#### **Options**

- Standard track with bumper, hold-open track, hold-open track with bumper.
- Metal cover.

#### **Special Templates**

Customized installation templates or products may be available to solve unusual applications. Contact LCN Product Support for assistance.



- **Butt Hinges** should not exceed 5" (127 mm) in width.
- **Auxiliary Stop** is recommended at hold-open point or where a door cannot swing 180°.

Optional track bumper assembly assists backcheck in cushioning the opening swing of the door. It is not intended to replace an auxiliary stop.

- **Reveal** should not exceed 1/8" (3 mm).
- **Head Frame** less than 3-7/8″ (98 mm), requires PLATE, 4020T-18. Plate requires 1-3/4″ (44 mm) minimum.
- **Clearance** of 1-1/2" (38 mm) behind door required for 90° or 180° installation.



# **4020T SERIES**

#### **CYLINDERS**

#### CYLINDER, 4020T-3071

Standard, handed cast iron cylinder assembly. For various applications see "Table of Sizes" on 4020T Series page 21.

#### **COVERS**

#### COVER, 4020T-72

Standard, handed plastic cover.



Optional, handed cover. Required for plated finishes and custom powder coat finishes.

#### **ARMS**

#### **STANDARD ARM, 4020T-3077T**

Handed arm. Roller not included with arm.

#### **TRACKS**

#### STANDARD TRACK, 4020T-3038

Standard, non hold-open, non-handed track.
Will accept hold-open clip and/or bumper assembly.

#### STANDARD TRACK with BUMPER, 4020T-3038B

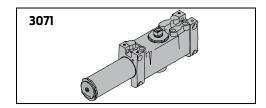
Optional non hold-open, non-handed track with bumper assembly installed. Will accept hold-open clip.

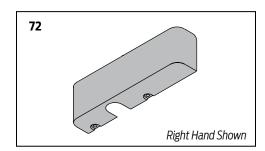
#### HOLD-OPEN TRACK, 4020T-3038H

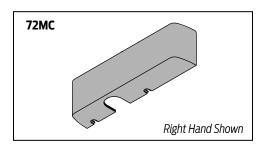
Optional, non-handed track with hold-open clip installed. Will accept bumper assembly.

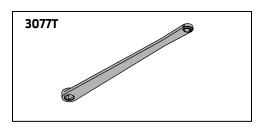
#### HOLD-OPEN TRACK with BUMPER, 4020T-3038HB

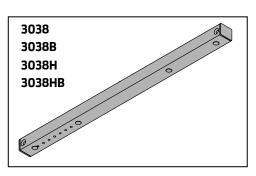
Optional, non-handed track with hold-open clip and bumper assembly installed.













# **4020T SERIES**

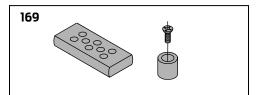
### **INSTALLATION ACCESSORIES**

#### PLATE, 4020T-18

Required where head frame is less than 3-7/8" (98 mm). Plate requires minimum 1-3/4" (44 mm) frame face.

#### **TRACK BUMPER, 4020T-169**

Mounts in track to assist backcheck, not replace auxiliary stop. Limits maximum opening. Consists of bumper, bumper post, and mounting screw.



.8

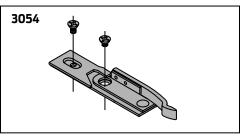
18

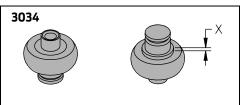
#### **HOLD-OPEN CLIP, 4020T-3054**

Mounts in track to provide hold-open function. Hold-open point controlled by clip location. Consists of clip and mounting screws.

#### **TRACK ROLLER, 4020T-3034**

Quiet, low friction roller assembly. Shoulder dimension "X"= 1/16" (2mm).







### **TABLE OF SIZES**

Select closer based on width of door. 4020T Series cylinders available in size 1, 3 or 4. Closing power of all 4020T Series closers may be increased 15%. Specify next higher size closer where strong drafts exist.

#### INTERIOR DOOR WIDTH



Indicates recommended range of door width for closer size.

# **4020T SERIES**

### HOW-TO-ORDER 4020T SERIES CLOSERS

1. SELECT CYLINDER SIZE

□ 4021T (ADA) □ 4023T
□ 4024T
2. SPECIFY HAND
□RH
□LH
3. SPECIFY FINISH
☐ Standard Powder Coat
Aluminum, Dark Bronze, Statuary,
Light Bronze, Black, Brass.
-
Closer will be shipped with:
- STANDARD COVER,
- STANDARD ARM,
- TRACK ROLLER,
- STANDARD TRACK,
- SELF-REAMING and TAPPING SCREWS,
unless options listed below are selected.
<b>CLOSER OPTIONS</b>
COVER
□ Metal (MC)
FINISH
□ Custom Powder Coat (RAL)
(handed metal cover required)
□ Plated Finish, US
(handed metal cover required)
SRI primer (use with powder coat
finishes only)
TRACK
☐ Standard with Bumper (BUMPER)
☐ Hold-Open (HO)
☐ Hold-Open with Bumper (HBUMPER)
SCREW PACK
□TB* & SRT Screw (TBSRT)
□ Wood & Machine Screw (WMS)
☐ TB*, Wood & Machine Screw (TBWMS)
☐ TORX Machine Screw (TORX)
☐ TB* & TORX Machine Screw (TBTRX)
*Specify door thickness if other than 1-3/4".
INSTALLATION ACCESSORY
□ Plate, 4020T-18
SPECIAL TEMPLATE
□ST
<del></del>

